

TABLE OF CONTENTS

1.	INTRODUCTION	P.02
2.	GLOSSARY	P.04
3.	METHODOLOGY	P.05
	Methodology Respondents' Profile	P.06 P.07
4.	EXECUTIVE SUMMARY	P.10
	Sustainability Integration in Strategic Planning Sustainability Focus Area Future Outlook	P.11 P.13 P.15
5.	STUDY FINDINGS	P.16
	What Strategies are Being Adopted? Strategy Discussions & Top Drivers Corporate Social Responsibility Priorities Alignment with SDGs Alignments with SDGs by Country Environmental Strategy Challenges Environmental Strategy Challenges by Country Initiatives to Address Climate Change Disclosure & Reporting Disclosure & Reporting by Country Driving the Sustainbility Agenda Future Outlook	P.17 P.19 P.21 P.22 P.23 P.24 P.25 P.26 P.29 P.31 P.32 P.34

INTRODUCTION

SUSTAINABLE SQUARE IS A GLOBAL ADVISORY FIRM IN THE FIELD OF SUSTAINABILITY, CORPORATE SOCIAL RESPONSIBILITY (CSR) AND SOCIAL IMPACT, WITH HEADQUARTERS IN DUBAI.

Through our work across the Middle East and North Africa (MENA) region, we identified that one of the main challenges preventing the evolution of sustainability and Corporate Social Responsibility is a lack of comprehensive data regarding practices among organisations in the region. In meetings and conferences, data cited is usually taken from other countries or regions, such as the United States (US) and Europe, thus failing to provide insights relevant to the MENA region and ultimately preventing effective evaluation and efficient progress in this area.

This issue has been creating a skewed perception of sustainability across the Middle East and North Africa. We realise that it is important to recognise that the comprehension and integration of sustainability in organisations is unique to each country and region.

We decided to take action on this issue and create a comprehensive database in order for ourselves, organisations and governments across the region to better understand how sustainability and CSR iare currently being managed.

Not only can the findings of our study be used by organisations to better assess and benchmark their own sustainability practices on a national and regional level, they can also be used by governments as a reference point to regulate sustainability performances in the private sector and identify where improvements need to be made.

In order to collect relevant data for evaluation, we launched a survey:



ACKNOWLEDGEMENTS

THIS STUDY WOULDN'T HAVE BEEN POSSIBLE WITHOUT THE GENEROUS SUPPORT AND SPONSORSHIP OF



GLOSSARY

SUSTAINABILITY

The management of economic, social and environmental risks to ensure the long term sustainable growth of businesses. It is about applying conscientious, ethical and responsible practices within business operations and driving positive impact in the surrounding community.

CORPORATE SOCIAL RESPONSIBILITY (CSR)

The management of social risks and responsibilities of an organisation to ensure long-term sustainable growth. CSR in this study relates mostly to an organisation's work within its local communities. We view CSR as a part of the overall sustainability of an organisation since it is mostly focused on the "social" aspect of sustainability.

GLOBAL REPORTING INITIATIVE (GRI)

GRI is the most widely adopted independent standards by organisations reporting on impact. It is an independent, international organisation that has pioneered sustainability reporting since 1997.

(Source: www.globalreporting.org)

UNITED NATIONS SUSTAINABLE DEVELOPMENT GOALS (UN SDGs)

The SDGs are the blueprint set by the UN calling for everybody from governments to individuals to work together to achieve a better and more sustainable future for all. They address the global challenges we face, including those related to poverty, inequality, climate, environmental degradation, prosperity, peace and justice.

(Source: www.un.org)

INTEGRATED REPORT (IR)

An Integrated Report is a concise overview of how an organisation's strategy, governance, performance and prospects lead to the creation of value over short, medium and long-term periods. The IR framework was developed by the International Integrated Reporting Council (IIRC) in 1999.

(Source: www.integratedreporting.org)

UNITED NATIONS GLOBAL COMPACT (UNGC)

The UNGC is a framework for companies to align strategies, policies and operations with 10 principles on human rights, labour, environment and anti-corruption. The UNGC framework is aligned with the Sustainable Development Goals.

(Source: www.unglobalcompact.org)



METHODOLOGY

WE DEVELOPED OUR SURVEY QUESTIONS BASED ON OUR EXPERTISE IN THE FIELD OF SUSTAINABILITY AND CSR IN THE MIDDLE EAST AND NORTH AFRICA.

The questions were specifically targeted at increasing general understanding about the current status of sustainability and CSR practices among organisations in the region, identifying the drivers behind them and recognising future outlooks.

Even though Emirates NBD has extended support for this study, the bank has not taken part of the actual research process and has not influenced the findings in any way. The entire process from planning, execution and reporting has been conducted independently through Sustainable Square. Emirates NBD's role was in providing sponsorship and presenting the findings.

The survey was conducted online and was available in both English and French. We sent it out to 1,500 organisations across 18 countries in the MENA region covering 16 sectors. Out of the 1,500 targeted organisations, 638 completed the entire survey. Therefore, our analysis is based on the 638 who answered all questions and finished the survey.

The average time it took to answer the survey was around 8 minutes. The nature of questions was mostly multiple choice, with an "other" option offered for almost every question, allowing respondents to give a more detailed response when the choices offered were not applicable to them. In order to maximise efficiency and accuracy, there were no open-ended questions.

You will notice that some questions have different number bases - meaning that not all questions are based on the answers from the original 638 organisations surveyed. This is because the survey had a cascading logic - meaning, depending on the answer a certain organisation chooses, it might get a different follow up question. So for example, organisations who have a holistic sustainability strategy will get different questions than those with an environmental strategy and so on.

organisations



different countries across the MENA region

638 completed the entire survey



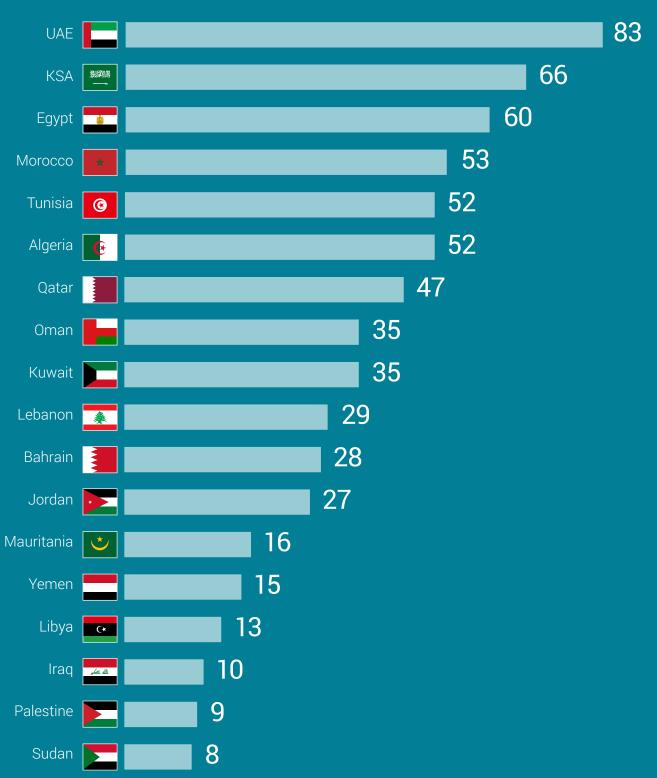
minutes to complete the survey





RESPONDENTS' PROFILE

COUNTRY



(BASED ON 638 RESPONDENTS)



RESPONDENTS' PROFILE

TYPE OF ORGANISATION













Privately-owned (Non-Family)

PUBLIC LISTING

29% Non - Listed Companies

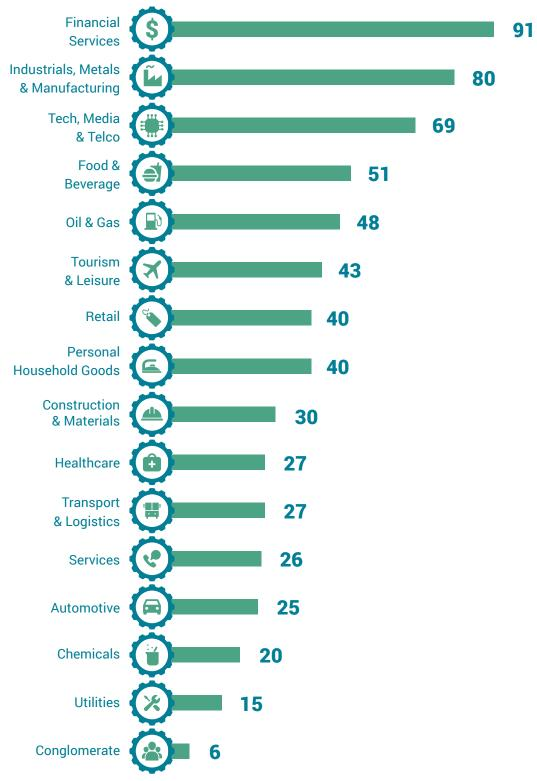
(BASED ON 638 RESPONDENTS)





RESPONDENTS' PROF

SECTOR



(BASED ON 638 RESPONDENTS)







SUSTAINABILITY INTEGRATION IN STRATEGIC PLANNING

SUSTAINABILITY-**RELATED STRATEGIES:**

The study found that, while the majority of participating organisations do not yet have a holistic sustainability strategy in place; there is a notable evolution towards more responsible and sustainable practices:



of organisations reported having a holistic sustainability strategy (which addresses sustainability topics across the entire organisation and in consideration of all stakeholders)



of organisations reported having a Corporate Social Responsibility (CSR) strategy (which focuses mostly on social topics and the local community)



of organisations reported having an environmental strategy



of organisations didn't have any sustainabilityrelated strategies in place

TOP DRIVERS FOR **INVESTING IN** SUSTAINABILITY:

When asked what drives organisations to invest in sustainability, the top two responses were:

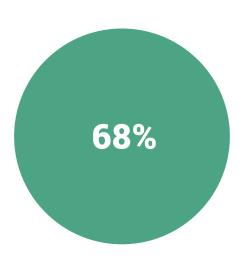


to improve reputation



out of a sense of responsibility

SUSTAINABILITY **DISCUSSIONS AT BOARD LEVEL:**



of organisations said their Board of Directors discuss sustainability risks and opportunities in meetings

SUSTAINABILITY REPORTING AND DISCLOSURE:

75% 3



of organisations with a holistic sustainability strategy produce annual sustainability reports. The practice of sustainability reporting is less common in organisations which only have a CSR strategy or an environmental strategy, rather than a holistic, all-encompassing sustainability strategy

63%



of organisations that reported having either a sustainability strategy or a CSR strategy in place were also aligning with at least one of the United Nations 17 Sustainable **Development Goals**

56%



of organisations in the region do some kind of annual reporting on their sustainability, social responsibility or environmental performance

SUSTAINABILITY FOCUS AREAS

FOCUS AREAS TO SUPPORT LOCAL COMMUNITIES:

When asked about focus areas to support local communities, below were the most sighted areas:



EDUCATION

was the top focus area, with **16%** of participating organisations reporting it as their key focus area when it comes to supporting their local community



ENVIRONMENT

was in second, with **11%** stating it at their key focus area



HEALTH AND YOUTH EMPOWERMENT

came in third, with **9%** identifying these areas as their key focus

*The question has been asked to companies with a sustainability or CSR strategy.



CHALLENGES RELATED TO CLIMATE CHANGE MITIGATION:

On the right are top challenges that organisations face as they address topics impacting climate change:



said lack of awareness about climate-related risks is their main challenge



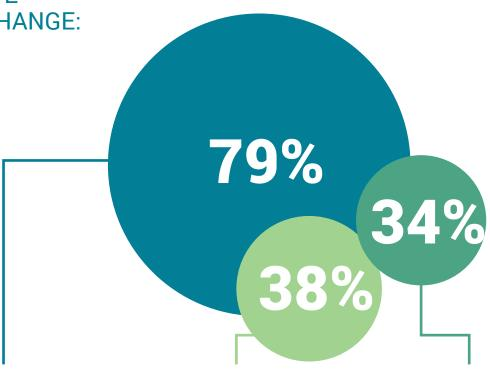
said they face general difficulties integrating sustainable practices throughout their value chain, which in turn affects their ability to take action against climate change



reported a lack of climate change data specific to their organisations as their key challenge

EXISTING INITIATIVES TO MITIGATE **CLIMATE CHANGE:**

Below are initiatives being implemented to mitigate climate change:



of organisations reported initiatives related to managing energy use and GHG emissions across operations

reported initiatives which engage customers on environmental practices

reported initiatives to manage energy use and GHG emissions across supply chains

^{*}The question has been asked to companies with a sustainability or CSR strategy.

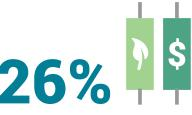




FUTURE OUTLOOK

FUTURE SUCCESS FACTORS:

When asked about success factors that organisations would like to implement in the future in order to boost their sustainability practices, the top factors reported were:



having an alignment between sustainability and business strategies



having mechanisms to track sustainability



possessing relevant sustainability knowledge



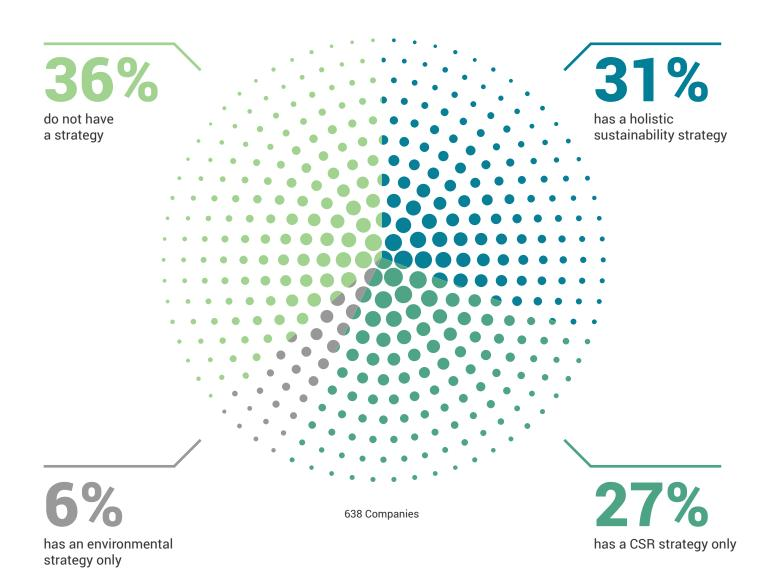
more engagement in sustainability at the board level

The majority of participants see 2019 as a time to increase external communications regarding their sustainability practices. However, many predict that budgets for sustainability will not increase. The intention to increase external communications when it comes to sustainability aligns with the fact that organisations reported "reputational improvement" as one of the key drivers of their investment in sustainability.

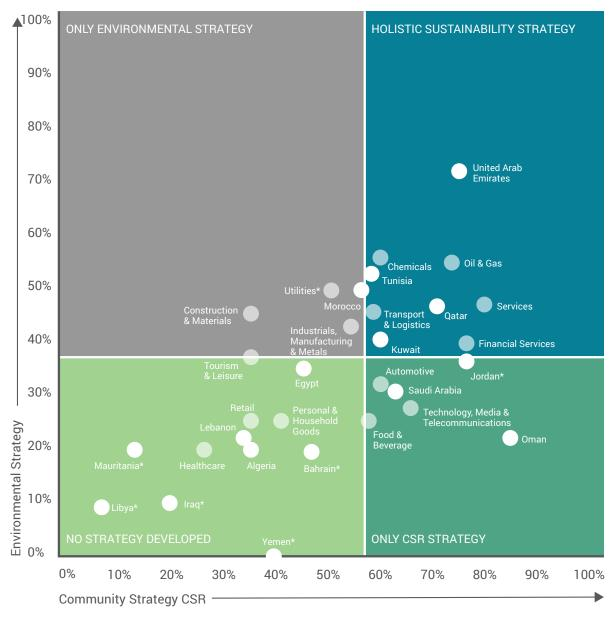


WHAT STRATEGIES ARE BEING ADOPTED?

BELOW, THE PERCENTAGE OF RESPONDENTS DISCLOSING ON THE STRATEGY ADOPTED IN THEIR COMPANY.



WHAT STRATEGIES **RE BEING ADOPTED?**



- * Low base (under 30) indicative results | **The axis represent the average results across all industries and countries
- The UAE currently has the most companies adopting holistic sustainability strategies, most often by companies in the Oil & Gas and Services industries
- Technology, Media and Telco companies are more focused on CSR strategies.
- Few companies from our sample have only environmental strategies in place. Mainly, companies in the Constructions, Materials, Industrial and Manufacturing industries fall under this category.
- Healthcare, Retail, Personal/Household Goods, and companies in North Africa and Levant are behind in terms of adoption of holistic approaches for sustainability.

STRATEGY DISCUSSIONS & TOP DRIVERS

ORGANISATIONS WERE DIVIDED INTO THREE CATEGORIES: THOSE WITH A HOLISTIC SUSTAINABILITY STRATEGY, THOSE WITH ONLY A CSR STRATEGY AND THOSE WITH ONLY AN ENVIRONMENT STRATEGY. FOR EACH CATEGORY, WE ASKED 1) WHETHER THE STRATEGY IS DISCUSSED AT BOARD LEVEL; AND 2) WHAT THE TOP 5 DRIVERS TO INVEST IN SUSTAINABILITY ARE.

HOLISTIC SUSTAINABILITY STRATEGY

DISCUSSIONS AT BOARD LEVEL

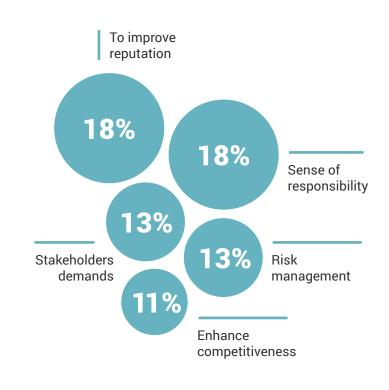
Base: 196 Companies

-7% don't discuss at board level

are unaware

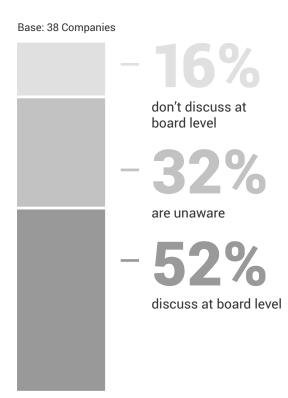
discuss at board level

TOP 5 DRIVERS TO INVEST IN SUSTAINABILITY



ENVIRONMENTAL STRATEGY ONLY

DISCUSSIONS AT BOARD LEVEL

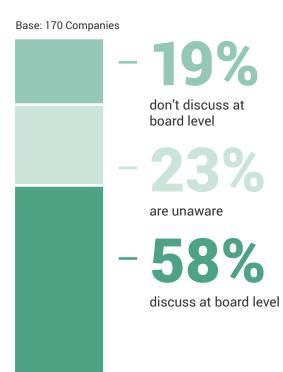


TOP 5 DRIVERS TO INVEST IN SUSTAINABILITY

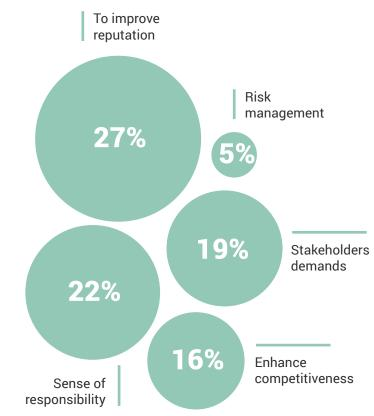


CSR STRATEGY ONLY

DISCUSSIONS AT BOARD LEVEL



TOP 5 DRIVERS TO INVEST IN SUSTAINABILITY



CORPORATE SOCIAL RESPONSIBILITY **PRIORITIES**

TOP RATED

Education



Environmental **Topics**



Youth **Empowerment**



Health



16%

of organisations surveyed rated Education as their most supported CSR topic

11%

of organisations Environmental Topics as their priority area

of organisations tied youth in third place

of organisations tied youth empowerment in third place

BOTTOM RATED

Gender Equality



Digital Society



Religious Donations



Child Labor



3%

supported this area

supported this area with most 2%

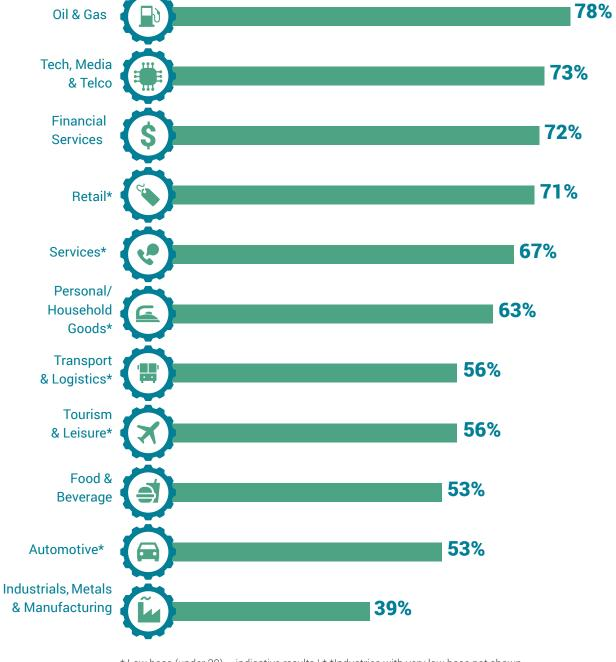
of organisations supporting this area

support this social issue

ALIGNMENT WITH THE SDGs

Across several sectors, almost half of the organisations surveyed were not aligned with any of the 17 goals. (source: www.un.org)

% organisations aligned with at least one of the SDGs | 366 Organisations



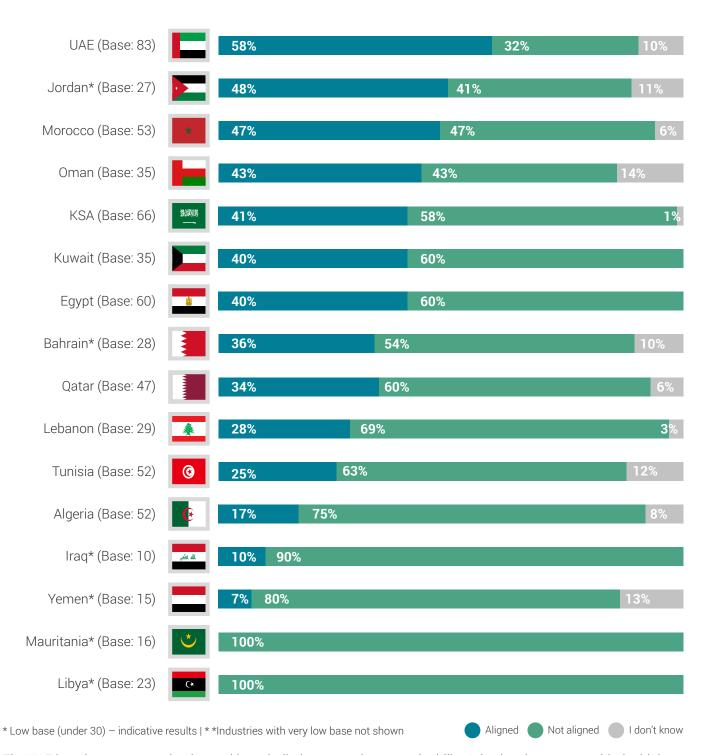
* Low base (under 30) - indicative results | * *Industries with very low base not shown





ALIGNMENT WITH SDGs BY COUNTRY

% organisations aligned with at least one of the SDGs



The UAE has the most organisations taking a holistic approach to sustainability. It is also the country with the highest percentage of organisations currently in alignment with at least one of the SDGs. Organisations that do not have a sustainability project/team in place have been considered as not in alignment with the SDGs. Overall, more than half of the organisations surveyed are not aligned with any of the SDGs.





ENVIRONMENTAL STRATEGY CHALLENGES

TOP RATED

Lack of awareness of climate-related risks



21%

of organisations reported this reason as the number one challenge in taking action against climate change

Lack of relevant climate change data specific to our organisation



20%

of organisations reported this reason as the second challenge in taking action against climate change

Difficulties integrating sustainability into the value chain



20%

of organisations who have a holistic sustainability strategy reported this reason as the number one challenge in taking action against climate change

BOTTOM RATED

Weak regulatory incentives



of organisations, with only in place, state weak as a challenge

Limited budget



of organisations state that limited budgets is a challenge to mitigate climate change

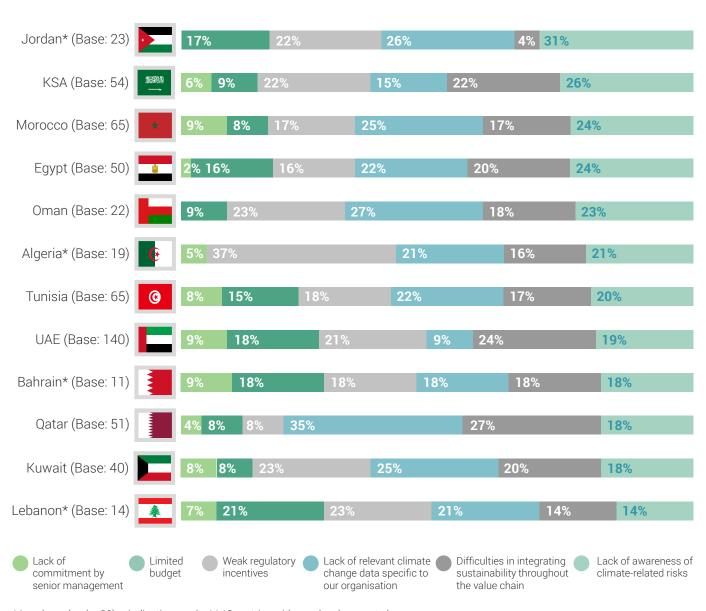
Lack of commitment by management



of organisations chose lack of commitment management as a challenge

ENVIRONMENTAL STRATEGY CHALLENGES BY COUNTRY

Top challenges by %



^{*} Low base (under 30) - indicative results | * *Countries with very low base not shown

Across all countries, the main challenges in implementing environmental strategies are related to a lack of awareness and relevant data that is applicable to the specific organisation. Budget is seen as a secondary issues for the majority of countries.





INITIATIVES TO ADDRESS CLIMATE CHANGE

Out of the 234 organisations that have an environmental and a holistic sustainability practice in place, the majority of actions are aimed at managing energy usage and GHG emissions in operations, mainly adopted by organisations in Construction and Industrial sectors. Utilities, Retail and Service organisations are more keen on engaging their customers on environmental practices. Personal Household Goods and Food & Beverage organisations invest more than others in managing energy use and GHG emissions in their supply chains. Oil & Gas and Chemical organisations are investing the most in renewable energy, while Chemical and Transport/Logistic organisations are focused on setting science-based targets for energy use and GHG emissions which they can monitor. For this question, respondents had the possibility to choose between 1 to 3 answers.



of organisations with an environmental strategy choose to:



of organisations with an environmental strategy choose to:

MANAGE ENERGY USE AND GHG **EMISSIONS IN OPERATIONS**

ENGAGE CUSTOMERS IN ENVIRONMENTAL PRACTICES

Utilities*	36%
Retail*	29%
Services*	28%
Financial Services	24%
Tech/Media/Telco	23%
Automotive*	20%
Transport & Logistics	19 %
Oil & Gas	19 %
Food & Beverages	19 %
Industrial/Material/Manufacturing	15 %
Tourism & Leisure	14 %
Construction/Materials*	14 %
Chemicals	13 %
Household Goods*	■ 9%

234 Companies | * Low base (under 30) – indicative results | **Industries with very low base not shown

INITIATIVES TO ADDRESS CLIMATE CHANGE



of organisations with an environmental strategy choose to:

MANAGE ENERGY USE AND GHG EMISSIONS IN OPERATIONS

Household Goods* Food & Beverages Automotive* Oil & Gas Industrial/Material/Manufacturing Chemicals Construction/Materials* Tourism & Leisure Tech/Media/Telco Retail* Financial Services Services* Transport & Logistics	32% 30% 27% 19% 19% 19% 16% 11% 11% 8%
Services* Transport & Logistics Utilities*	



of organisations with an environmental strategy choose to:

ENGAGE CUSTOMERS IN ENVIRONMENTAL PRACTICES

Oil & Gas	25%
Retail*	24%
Chemicals	22%
Tourism & Leisure	21%
Transport & Logistics	19 %
Financial Services	18 %
Services*	17 %
Tech/Media/Telco	16 %
Utilities*	14 %
Household Goods*	14 %
Automotive*	13 %
Industrial/Material/Manufacturing	11%
Food & Beverages	11%
Construction/Materials*	▮ 5%

234 Companies | * Low base (under 30) – indicative results | **Industries with very low base not shown

INITIATIVES TO ADDRESS CLIMATE CHANGE



SET SCIENCE-BASED TARGETS

strategy choose to:

Chemicals	19 %
Transport & Logistics	12 %
Services*	■ 11%
Retail*	10 %
Tech/Media/Telco	■ 9%
Tourism & Leisure	1 7%
Construction/Materials*	5 %
Financial Services	4%
	2%
Oil & Gas	0%
Industrial/Material/Manufacturing	0%
Household Goods*	
Automotive*	0%
Food & Beverages	0%
Utilities*	0%

 $\textbf{234 Companies} \ | \ ^{\star} \ \text{Low base (under 30)} - \text{indicative results} \ | \ ^{\star\star} \ \text{Industries with very low base not shown}$

DISCLOSURE & REPORTING

A SUSTAINABILITY REPORT IS A REPORT PUBLISHED BY A COMPANYOR ORGANISATION DISCLOSING INFORMATION ON THEIR ECONOMIC, ENVIRONMENTAL AND SOCIAL IMPACT PERFORMANCE.

A sustainability report also presents the opportunity for an organisation to express ITS values and governance model and demonstrate the link between ITS strategy and commitment to being part of a sustainable global economy. There are several reporting standards and frameworks:

ORGANISATIONS PRODUCING AN ANNUAL SUSTAINABILITY REPORT

75%

of organisations with a holistic sustainability strategy produce annual sustainability reports, while this is less common for organisations which only have a CSR strategy or an environmental strategy.







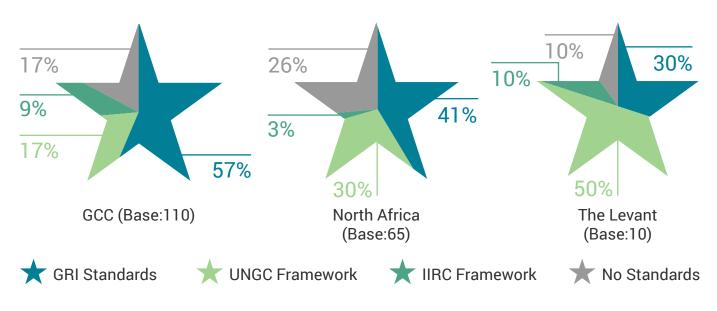
of organisations with a Holistic Sustainability Strategy produce an annual sustainability report

of organisations with an **Environmental Strategy** only produce an annual sustainability report


DISCLOSURE & REPORTING

REPORTING STANDARDS USED FOR ANNUAL SUSTAINABILITY REPORTS

Within GCC countries, the GRI Standards are the most widespread. While, despite the lower sample, in The Levant, the UNGC Framework is mostly used.



HIGHER NUMBER OF PARTICIPANTS BY COUNTRY IN MENA:

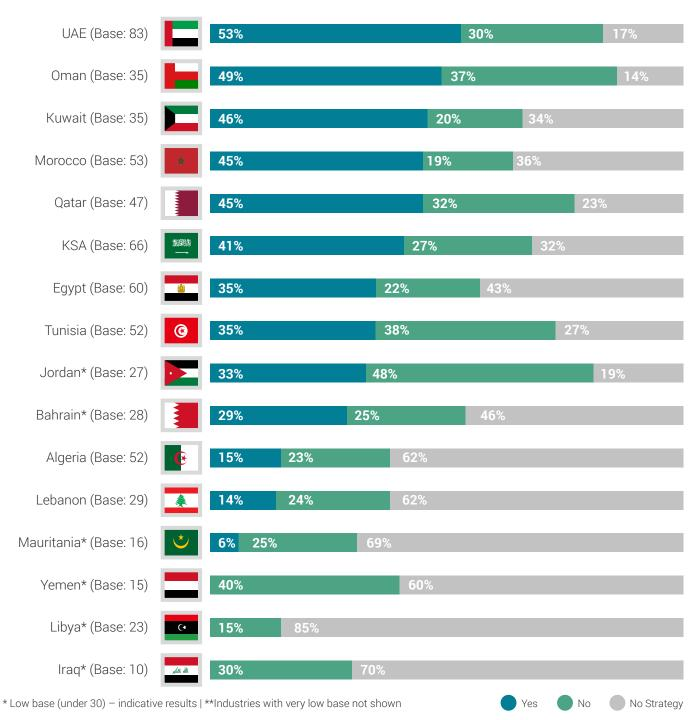






DISCLOSURE AND REPORTING BY COUNTRY

% Organisations Producing an Annual Sustainability Report



Overall, the UAE ranks top in terms percentage of organisations annually reporting on sustainability. Oman and Kuwait follow. In North Africa, Morocco is the country with the highest percentage of companies producing an annual sustainability report.

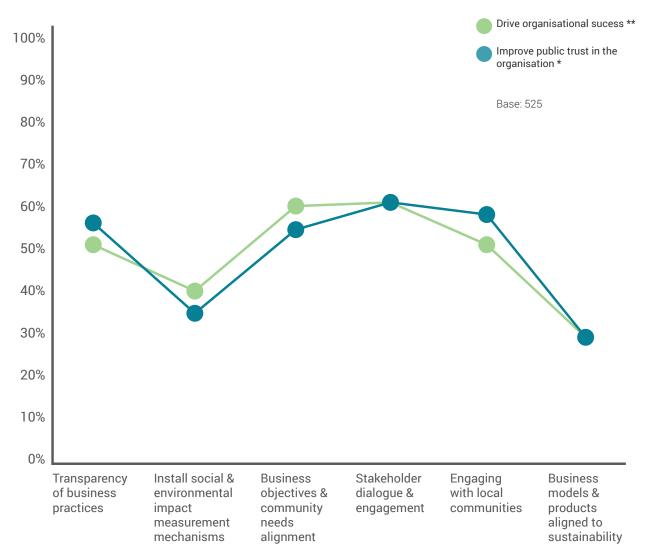




DRIVING THE SUSTAINABILITY AGENDA

KEY FACTORS TO DRIVE PUBLIC TRUST AND ORGANISATIONAL SUCCESS

Respondents' answers reflect that the key factors that drive organisational success and improve public trust are completely in alignment. Communicating and engaging with stakeholders was the top factor driving both of these points.



^{*}The most important actions that you believe can improve public trust in your organisation (choose a maximum of 3).

^{**}Drivers that have contributed the most to the success of your organisation today (choose a maximum of 3)





DRIVING THE SUSTAINABILITY AGENDA

WHAT MAKES A SUSTAINABILITY STRATEGY SUCCESSFUL?

The results below were consistent across all industries, countries and organisations with different types of sustainabilityrelated strategies. Tracking the performance is as crucial as aligning sustainability with the business direction.

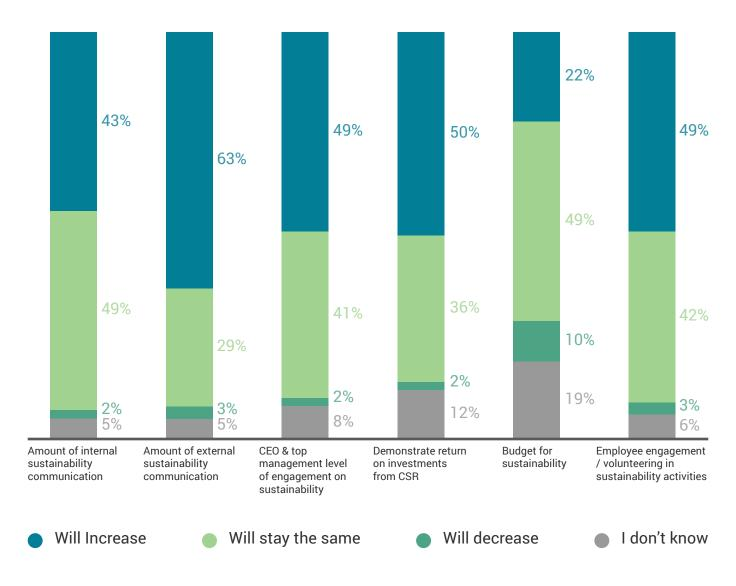
Base: 525 26% 26% 20% 15% A mechanism Alignment Existence of Board-level **Employee** to track between sustainability engagement engagement sustainability sustainability knowledge & performance & business expertise strategy

FUTURE OUTLOOK

HOW RESPONDENTS PREDICT THEIR SUSTAINABILITY PRACTICES TO EVOLVE OVER THE NEXT 12 MONTHS

As we found out from previous answers, the main reason organisations are currently investing in sustainability is for reputational reasons. This is aligned with the main increase we see in this table, where most participants say their external sustainability communications will increase. There is an overall level of optimism in terms of the visibility of sustainability practices, both internally and externally. However, in terms of budget, respondents are less optimistic, with half of participants believing budgets will not increase.

Base: 638





ABOUT SUSTAINABLE SQUARE

SUSTAINABLE SQUARE IS AN ADVISORY FIRM THAT DELIVERS IMPACT THROUGH REDEFINED SOLUTIONS IN THE FIELD OF SOCIAL INVESTMENT, SUSTAINABILITY AND ENVIRONMENTAL PRACTICES.

We support organisations in identifying sustainability risks, empowering them to be more resilient, drive and up-scale their impact and assist them in conducting their operations in a responsible and inclusive manner. Driven by our motto #Impact_redefined, we focus on developing new practices in the field, while challenging existing models. We endeavor to innovate strategic solutions for the benefit of our clients, partners and the industry at large.

www.sustainablesquare.com

#Impact_Redefined



EMIRATES NBD IS A LEADING BANKING GROUP IN THE REGION. AS AT 31ST DECEMBER 2018, TOTAL ASSETS WERE AED 500.3 BILLION. (EQUIVALENT TO APPROX. USD 136 BILLION).

The Group has a significant retail banking franchise in the UAE and is a key participant in the global digital banking industry, with over 90 per cent of all financial transactions and requests conducted outside of its branches. The bank was declared the Most Innovative Financial Services Organization of the Year at the 2017 BAI Global Innovation Awards.

www.emiratesnbd.com





CONTACT US



For further information on this study, please contact us:



info@sustainablesquare.com



+971 42 408 298